

Preliminary Data Sheet LH45A





LH45A

Low-Loss Filter for Mobile Communication

2017,5MHz

Preliminary Data Sheet

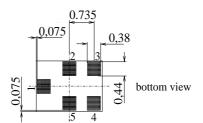


Features

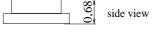
- Low-loss RF filter for mobile telephone TD_SCDMA system
- Low amplitude ripple
- Usable passband 15MHz
- No matching network required for operation at 500
- Package for Surface Mount Technology (SMT)

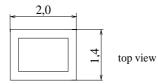
Terminals

■ Ni, Gold-plated



Chip Size Saw Package QCS5C





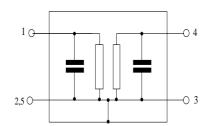
Dimensions in mm, approx. weight tbd.

Pin configuration

1 Input

4 Output

2,3,5 Ground



Туре	Ordering code	Marking and Package according to	Packing according to		
LH45A	tbd	C61157-A7-A111	F61074-V8151-Z000		

Electrostatic Sensitive Device (ESD)

Maximum ratings

Operating temperature range	T	- 25/+ 55	°C
Storage temperature range	$T_{\rm stq}$	- 40/+ 85	°C
DC voltage	$V_{\rm DC}$	5	V
ESD voltage	V_{ESD}	50	V



LH45A

Low-Loss Filter for Mobile Communication

2017,5MHz

Preliminary Data Sheet

Characteristics

 $T = -25 \text{ to } +55^{\circ}\text{C}$ Operating temperature:

 $\begin{array}{ll} Z_{\rm S} &= 50\Omega \\ Z_{\rm L} &= 50\Omega \end{array}$ Terminating source impedance: Terminating load impedance:

			min.	typ.	max.	
Center frequency		$f_{\rm C}$		2017,5	_	MHz
		α_{max}				
	2010,0 2025,0MHz		_	2,5	2,7	dB
Amalitude viante (s. s.)		A a.				
Amplitude ripple (p-p)	2010,0 2025,0MHz	Δα		0,25	0,4	dB
	2010,0 2025,0WIFIZ			0,25	0,4	иБ
Input VSWR						
F	2010,0 2025,0MHz		_	1,8	2,1	
Output VSWR	,			,	ŕ	
•	2010,0 2025,0MHz		_	1,9	2,1	
Attenuation		α				
	0 1840,0MHz		43	48	_	dB
	1840,01950,0MHz		35	40	_	dB
	1950,01980,0MHz		17	19	_	dB
	1980,0 1990,0MHz		6	8		dB
	2045,0 2050,0MHz		8	16	<u> </u>	dB
	2050,02085,0MHz		17	20	<u> </u>	dB
	2085,02120,0MHz		26	29	_	dB
	2120,02160,0 MHz		33	36	_	dB
	2160,02400,0MHz		38	41	_	dB
	2400,02700,0 MHz		49	52	_	dB
	2700,03500,0 MHz		47	50	_	dB
	3500,0 4300,0MHz		42	45	_	dB
	4300,05000,0MHz		36	40	_	dB
	5000,05500,0MHz		33	36	_	dB
	5500,06000,0MHz		28	30	_	dB



SAW Components

LH45A

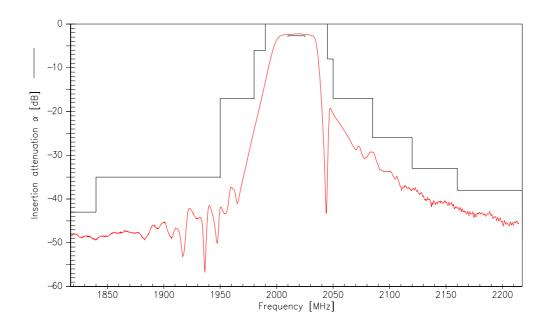
Low-Loss Filter for Mobile Communication

2017,5MHz

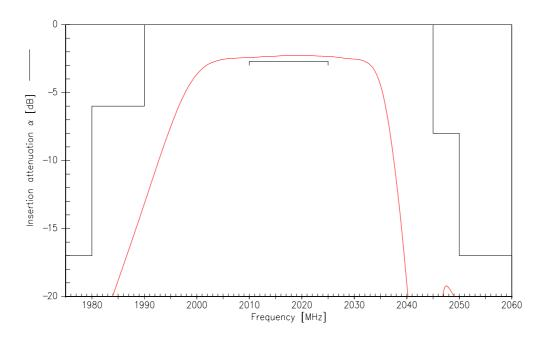
Preliminary Data Sheet



Transfer function (Passband):



Transfer function (Narrowband):





LH45A

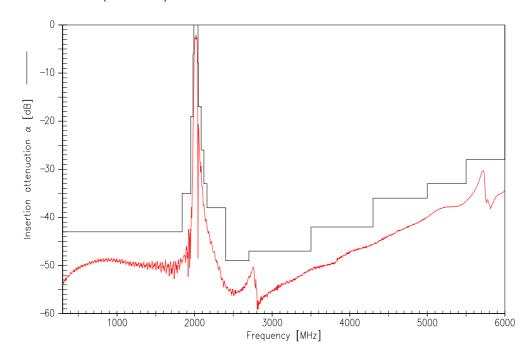
Low-Loss Filter for Mobile Communication

2017,5MHz

Preliminary Data Sheet



Transfer function (Wideband):





LH45A

Low-Loss Filter for Mobile Communication

2017,5MHz

Preliminary Data Sheet



Published by EPCOS AG Surface Acoustic Wave Components Division, SAW MC WT P.O. Box 80 17 09, 81617 Munich, GERMANY

© EPCOS AG 2003. Reproduction, publication and dissemination of this brochure and the information contained therein without EPCOS' prior express consent is prohibited.

Purchase orders are subject to the General Conditions for the Supply of Products and Services of the Electrical and Electronics Industry recommended by the ZVEI (German Electrical and Electronic Manufacturers' Association), unless otherwise agreed.

This brochure replaces the previous edition.

For questions on technology, prices and delivery please contact the Sales Offices of EPCOS AG or the international Representatives.

Due to technical requirements components may contain dangerous substances. For information on the type in question please also contact one of our Sales Offices.



Preliminary Data LH46B





LH46B

bottom view

Low-Loss Filter for Mobile Communication

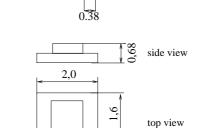
2017,5 MHz

Preliminary Data



Features

- Low-loss RF filter for mobile telephone TD_SCDMA system
- Low amplitude ripple
- Usable passband 15 MHz
- Unbalanced to balanced operation
- Impedance transformation from 50Ω to 200Ω
- No matching network required
- Package for Surface Mounted Technology (SMT)



Chip Size SAW package DCS6T

0,075

Terminals

■ Gold-plated Ni

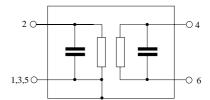
Dimensions in mm, approx. weight 0,012 g

Pin configuration

2 Input

4, 6 Balanced output

1, 3, 5 To be grounded



Туре	Ordering code	Marking and Package according to	Packing according to		
LH46B					

Electrostatic Sensitive Device (ESD)

Maximum ratings

		_	
Operable temperature range	Τ	– 25 / + 55	°C
Storage temperature range	$T_{ m stg}$	- 40 / + 85	°C
DC voltage	$V_{\rm DC}$	5	V
ESD voltage	$V_{\rm ESD}$	50	V



LH46B

Low-Loss Filter for Mobile Communication

2017,5 MHz

Preliminary Data

Characteristics

Operating temperature range: $T = -25 \text{ to } +55 \,^{\circ}\text{C}$

Terminating source impedance:

 $Z_{\rm S} = 50 \,\Omega$ $Z_{\rm L} = 200 \,\Omega$ (balanced) Terminating load impedance:

		min.	typ.	max.	
Center frequency	$f_{\mathbb{C}}$	_	2017,5	_	MHz
Maximum insertion attenuation	α_{max}				
2010,0 2025,0	MHz	_	2,5	2,8	dB
Amplitude ripple (p-p)	$\Delta \alpha$				
2010,0 2025,0	MHz	<u> </u>	0,4	0,7	dB
Input VSWR					
2010,0 2025,0	MHz	_	1,9	2,1	
Output VSWR					
2010,0 2025,0	MHz	_	1,6	1,8	
Attenuation	α				
0,0 1840,0	MHz	51	54	_	dB
1840,0 1970,0	MHz	22	27	_	dB
1970,0 1980,0	MHz	15	21	_	dB
1980,0 1990,0	MHz	7	11	_	dB
2045,0 2085,0	MHz	11	14	_	dB
2085,0 2120,0	MHz	22	24	_	dB
2120,0 2160,0	MHz	30	34	_	dB
2160,0 2300,0	MHz	36	40	_	dB
2300,0 3000,0	MHz	42	45	_	dB
3000,0 6000,0	MHz	56	62	_	dB



SAW Components

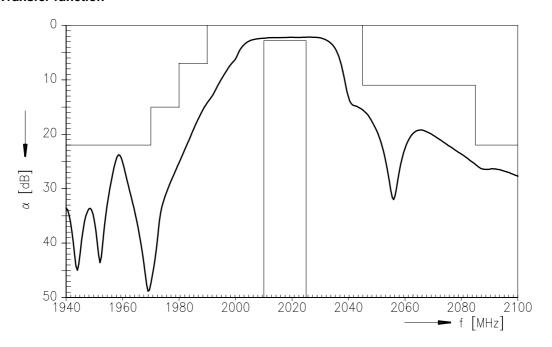
LH46B

Low-Loss Filter for Mobile Communication

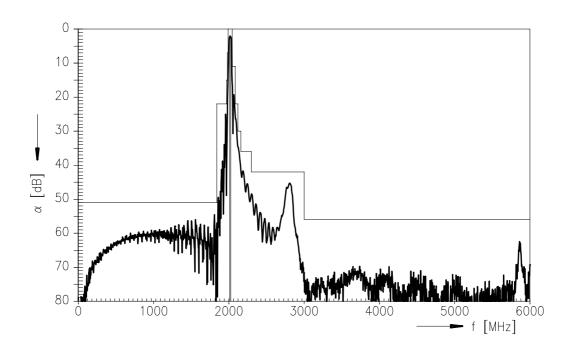
Preliminary Data

LH46B

Transfer function



Transfer function (wide band)





LH46B

Low-Loss Filter for Mobile Communication

2017,5 MHz

Preliminary Data



Published by EPCOS AG Surface Acoustic Wave Components Division, SAW MC WT P.O. Box 80 17 09, D-81617 München

© EPCOS AG 2003. All Rights Reserved. Reproduction, publication and dissemination of this brochure and the information contained therein without EPCOS' prior express consent is prohibited.

The information contained in this brochure describes the type of component and shall not be considered as guaranteed characteristics. Purchase orders are subject to the General Conditions for the Supply of Products and Services of the Electrical and Electronics Industry recommended by the ZVEI (German Electrical and Electronic Manufacturers' Association), unless otherwise agreed.

This brochure replaces the previous edition.

For questions on technology, prices and delivery please contact the Sales Offices of EPCOS AG or the international Representatives.

Due to technical requirements components may contain dangerous substances. For information on the type in question please also contact one of our Sales Offices.